

## HRE-2000-4-3 HEAT REACTIVATED DESICCANT AIR DRYER **GENERAL ARRANGEMENT**

FRACTIONS =± 1/4 "

REV.

**TOLERANCES UNLESS** 

OTHERWISE SPECIFIED:

ANGLES = $\pm$  3°

INCHES = $\pm$  1/2 " FINISH = 250

THE SPECIFICATIONS AND DRAWINGS DISCLOSED HEREIN ARE THE SOLE PROPERTY OF ALTEC AIR, AND SHALL NOT BE COPIED OR USED AS THE BASIS FOR SALE OR MANUFACTURE WITHOUT EXPRESS WRITTEN PERMISSION.

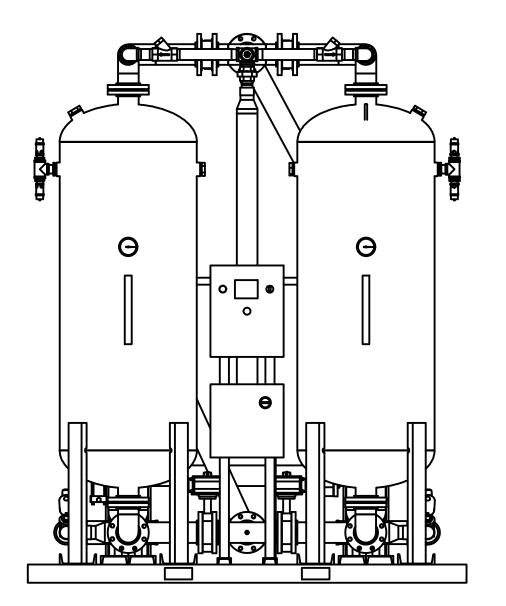
		REVISION LOG		
REV.	ECO.	DESCRIPTION	DATE	APPROVED
С	1109	PRODUCTION UPDATES	3/29/2021	WS

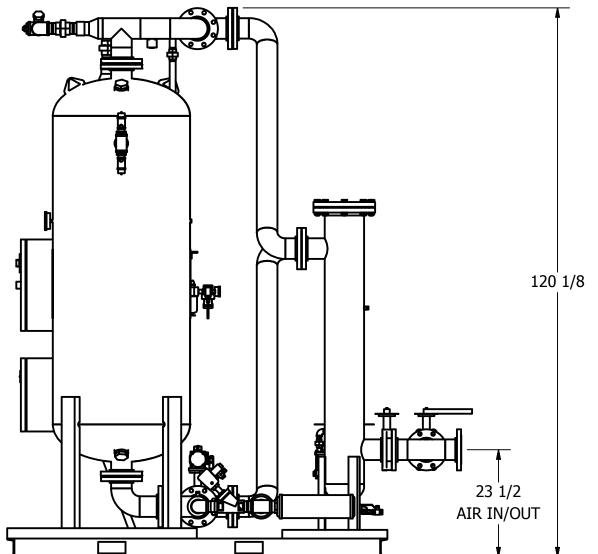
DRAWN: WS DATE: 3/15/2018 CHECKED: DATE:

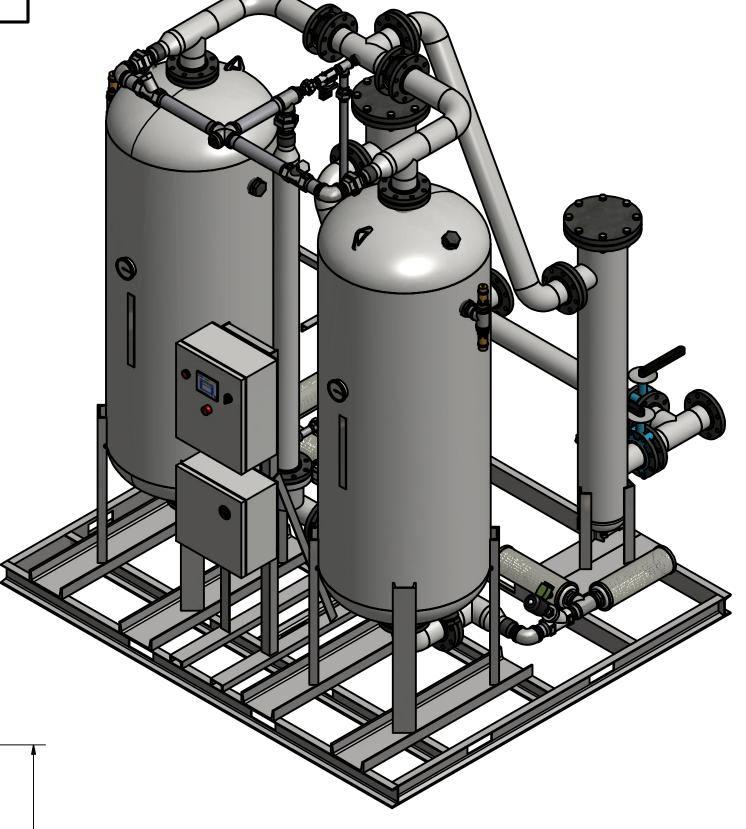
DRAWING NO. AT20-1054

SHEET: 1 OF 2 SCALE: N/A

74 4" RFSO AIR IN 22 -- 4" RFSO --AIR OUT 99 1/4 83 1/4







## **PRELIMINARY**



CHECKED:

DRAWING NO.

## HRE-2000-4-3 HEAT REACTIVATED DESICCANT AIR DRYER

AT20-1054

**GENERAL ARRANGEMENT** 

REV.

TOLERANCES UNLESS OTHERWISE SPECIFIED:

FRACTIONS =± 1/4 " ANGLES = $\pm$  3°

> INCHES = $\pm$  1/2 " FINISH = 250

THE SPECIFICATIONS AND DRAWINGS DISCLOSED HEREIN ARE THE SOLE PROPERTY OF ALTEC AIR, AND SHALL NOT BE COPIED OR USED AS THE BASIS FOR SALE OR MANUFACTURE WITHOUT EXPRESS WRITTEN PERMISSION.

**REVISION LOG** 

REV.	ECO.	DESCRIPTION	DATE	APPROVED	
С	1109	PRODUCTION UPDATES	3/29/2021	WS	
PARTS LIST					

	POLYPONE TO ARREST AND	<b>→</b> Λ	1 ) / \ 1 / \ L / I		FINISH = 250				174(15 2151
NS	DATE: 3/15/2018		120-1054		1111511 - 250		ITEM	QTY	DESCRIPTION
	DATE:	SCALE: N/A	SHEET: 2 OF 2				1	2	CHECK VALVE, PURGE
							2	1	SOLENOID VALVE, REPRESS
							3	2	CHECK VALVE, OUTLET
				DD	ELIMIN	NDV	4	1	PARTICUALTE FILTER, CONTROL
					/ LTIAITIM	7/ I	5	1	REGULATOR, CONTROL
							6	1	PRESSURE GAUGE, CONTROL
		(1)					7	1	DEW POINT MONITOR (OPTIONAL)
							8	1	GATE VALVE, PURGE
							9	1	PRESSURE GAUGE, PURGE
			2) _				10	4	RELIEF VALVE, TANK
			$\sqrt{3}$				11	1	25 KW HEATER
							12	2	PRESSURE GAUGE, TANK
			}				13	1	ZERO LOSS DRAIN
							14	2	BUTTERFLY VALVE, INLET
V							15	1	COALESCER PRE-FILTER
							16	2	ANGLE BODY VALVE, EXHAUST
							17	1	PARTICULATE AFTER-FILTER
							18	4	MUFFLER, EXHAUST
							19	3	MANUAL BUTTERFLY VALVE, BYPASS
							20	2800 LBS	DESICCANT
			4		H 14				
			(5)(6)		-				
							9		
3						Y			
F								l	

• 🛅 •